STATISTICAL AUDIT

OKLAHOMA HORSE RACING COMMISSION STATISTICAL REPORT OF GAMING OPERATIONS WILL ROGERS DOWNS AND REMINGTON PARK

July 2012





Oklahoma State Auditor & Inspector Gary A. Jones, CPA, CFE OKLAHOMA HORSE RACING COMMISSION STATISTICAL REPORT OF GAMING OPERATIONS WILL ROGERS DOWNS AND REMINGTON PARK JULY 2012

This publication, issued by the Oklahoma State Auditor and Inspector's Office as authorized by 74 O.S. § 212, has not been printed, but is available on the agency's website (www.sai.ok.gov) and in the Oklahoma Department of Libraries Publications Clearinghouse Digital Collection, pursuant to 74 O.S. § 3105.B.

.

Oklahoma State Auditor & Inspector

2300 N. Lincoln Blvd. • State Capitol, Room 100 • Oklahoma City, OK 73105 • Phone: 405.521.3495 • Fax: 405.521.3426

August 13, 2012

TO THE MEMBERS OF THE OKLAHOMA HORSE RACING COMMISSION

Transmitted herewith is the Statistical Report of Gaming Operations for Will Rogers Downs and Remington Park for the month of July 2012. The report is the result of our monitoring and data accumulation in accordance with the State Auditor and Inspector's contract with the Oklahoma Horse Racing Commission.

The goal of the State Auditor and Inspector is to promote accountability and fiscal integrity in state and local government. Maintaining our independence as we provide this service to the taxpayers of Oklahoma is of utmost importance.

We wish to take this opportunity to express our appreciation for the assistance and cooperation extended to our Office during our engagement.

Sincerely,

GARY A. JONES, CPA, CFE

OKLAHOMA STATE AUDITOR & INSPECTOR

OKLAHOMA HORSE RACING COMMISSION STATISTICAL REPORT OF GAMING OPERATIONS WILL ROGERS DOWNS AND REMINGTON PARK FOR THE MONTH OF JULY 2012

TABLE OF CONTENTS

	PAGE
STATE AUDITOR AND INSPECTOR LETTER	4
STATISTICAL REPORT OF GAMING OPERATIONS	5

2300 N. Lincoln Blvd. • State Capitol, Room 100 • Oklahoma City, OK 73105 • Phone: 405.521.3495 • Fax: 405.521.3426

TO THE MEMBERS OF THE OKLAHOMA HORSE RACING COMMISSION

We compiled the information presented in this report from the statistical data obtained from the gaming vendors and licensees located at Will Rogers Downs and Remington Park for the month of July 2012.

We were not engaged to perform an audit in accordance with generally accepted auditing standards, the objective of which would be the expression of an opinion on specified elements or accounts. Accordingly, we do not express such an opinion. This report relates only to the procedures specified above and does not extend to any financial statements of the racetracks or racinos taken as a whole.

In planning and performing these procedures, we considered the internal control structure of the gaming departments; however, our procedures were substantially less in scope than the procedures we would have applied if we had been engaged to express an opinion on the internal controls. Accordingly, we do not express an opinion on their internal control structure.

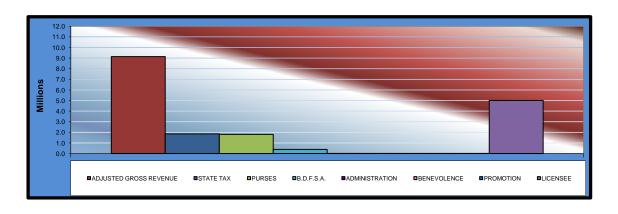
Sincerely,

GARY A. JONES, CPA, CFE
OKLAHOMA STATE AUDITOR & INSPECTOR

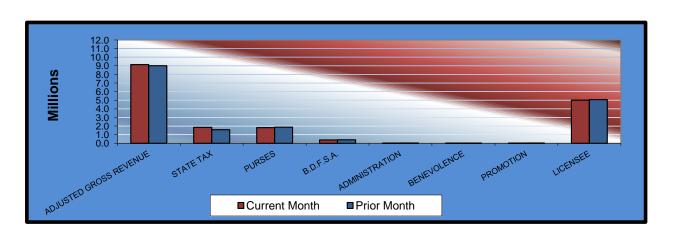
any aft

August 13, 2012

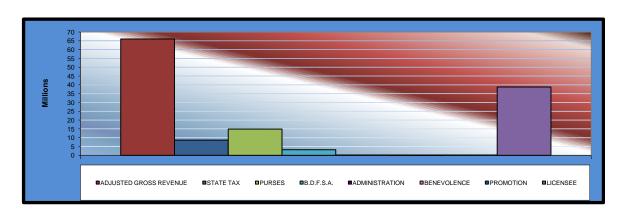
	<u>TOTAL</u>	WILL ROGERS <u>DOWNS</u>	REMINGTON <u>PARK</u>
Gaming Days This Month	62	31	31
Opening Date		12/09/05	11/21/05
Adjusted Gross Revenue	\$9,133,532.07	<u>\$1,573,753.21</u>	<u>\$7,559,778.86</u>
State Tax			
Higher Education Trust Fund	222,663.68	18,885.04	203,778.64
Education Reform	1,632,867.01	138,490.28	1,494,376.73
	,,,,,,,,,,,,,,,,,,,,,,,,,,,,,,,,,,,,,,,		1,101,010
Purse Fund			
<u>Purses</u>			
Thoroughbred	919,620.64	205,374.79	714,245.85
Quarterhorse	798,502.23	188,024.17	610,478.06
Paint & Appaloosa	100,401.97	20,891.57	79,510.40
Breeding Development Fund			
Special Account			
Thoroughbred	186,502.65	24,786.61	161,716.04
Quarterhorse	197,008.75	19,121.10	177,887.65
Paint & Appaloosa	10,210.37	2,124.57	8,085.80
<u>Administration</u>			
Thoroughbred	11,344.85	2,360.63	8,984.22
Quarterhorse	10,210.37	2,124.57	8,085.80
Paint & Appaloosa	1,134.49	236.06	898.43
<u>Benevolence</u>			
Thoroughbred	5,672.43	1,180.32	4,492.11
Quarterhorse	5,105.18	1,062.28	4,042.90
Paint & Appaloosa	567.24	118.03	449.21
<u>Promotions</u>			
Thoroughbred	11,344.85	2,360.63	8,984.22
Quarterhorse	10,210.37	2,124.57	8,085.80
Paint & Appaloosa	1,134.49	236.06	898.43
Licensee	\$5,009,030.50	\$944,251.93	\$4,064,778.57



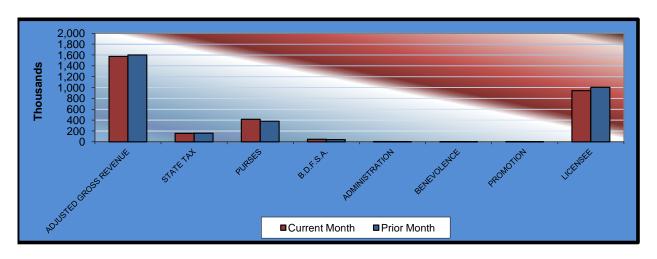
	<u>TOTAL</u>	PRIOR <u>MONTH</u>	% <u>CHANGE</u>	PRIOR <u>YEAR</u>	% <u>CHANGE</u>
Gaming Days	62	60	3.33%	62	0.00%
Opening Date					
Adjusted Gross Revenue	\$9,133,532.07	\$8,999,093.52	1.49%	\$8,769,710.93	4.15%
State Tax					
Higher Education Trust Fund	222,663.68	189,369.63	17.58%	191.047.37	16.55%
Education Reform	1,632,867.01	1,388,710.60	17.58%	1,401,013.99	16.55%
Eddodion Rolom	1,002,007.01	1,000,7 10.00	17.0070	1, 101,010.00	10.0070
Purse Fund					
<u>Purses</u>					
Thoroughbred	919,620.64	948,817.24	-3.08%	922,869.43	-0.35%
Quarterhorse	798,502.23	822,459.99	-2.91%	818,188.52	-2.41%
Paint & Appaloosa	100,401.97	103,809.52	-3.28%	100,596.55	-0.19%
Breeding Development Fund					
Special Account					
Thoroughbred	186,502.65	194,846.99	-4.28%	185,397.54	0.60%
Quarterhorse	197,008.75	206,837.82	-4.75%	179,251.75	9.91%
Paint & Appaloosa	10,210.37	10,556.89	-3.28%	10,230.16	-0.19%
Administration					
Thoroughbred	11,344.85	11,729.89	-3.28%	11,366.84	-0.19%
Quarterhorse	10,210.37	10,556.90	-3.28%	10,230.16	-0.19%
Paint & Appaloosa	1,134.49	1,172.99	-3.28%	1,136.67	-0.19%
<u>Benevolence</u>	5 070 40	5.004.04	0.000/	F 000 40	0.400/
Thoroughbred	5,672.43	5,864.94	-3.28%	5,683.42	-0.19%
Quarterhorse	5,105.18	5,278.45	-3.28%	5,115.08	-0.19%
Paint & Appaloosa	567.24	586.49	-3.28%	568.35	-0.20%
Promotions The results have de	44 044 05	44 700 00	0.000/	44 200 04	0.400/
Thoroughbred Quarterhorse	11,344.85	11,729.89	-3.28% -3.28%	11,366.84	-0.19% -0.19%
	10,210.37	10,556.90		10,230.16	
Paint & Appaloosa	1,134.49	1,172.99	-3.28%	1,136.67	-0.19%
Licensee	\$5,009,030.50	\$5,075,035.40	-1.30%	\$4,904,281.43	2.14%



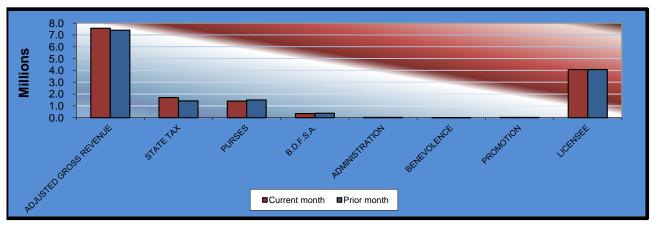
	TOTAL	WILL ROGERS DOWNS	REMINGTON PARK
Gaming Days This Year	426	213	213
Opening Date		12/09/05	11/21/05
Adjusted Gross Revenue	<u>\$65,986,844.50</u>	<u>\$12,262,852.54</u>	\$53,723,991.96
State Tax			
Higher Education Trust Fund	1,038,873.98	147,154.22	891,719.76
Education Reform	7,618,409.24	1,079,131.01	6,539,278.23
Purse Fund			
<u>Purses</u>			
Thoroughbred	7,546,312.34	1,382,802.25	6,163,510.09
Quarterhorse	6,517,047.55	1,265,979.30	5,251,068.25
Paint & Appaloosa	819,366.37	140,664.36	678,702.01
Breeding Development Fund			
Special Account		400 000 00	
Thoroughbred	1,480,605.19	166,889.93	1,313,715.26
Quarterhorse	1,607,178.23	128,743.67	1,478,434.56
Paint & Appaloosa	83,325.38	14,304.85	69,020.53
Administration			
Thoroughbred	92,583.77	15,894.28	76,689.49
Quarterhorse	83,325.39	14,304.85	69,020.54
Paint & Appaloosa	9,258.42	1,589.44	7,668.98
Benevolence	10.001.00	704744	00 044 74
Thoroughbred	46,291.88	7,947.14	38,344.74
Quarterhorse	41,662.69	7,152.42	34,510.27
Paint & Appaloosa	4,629.20	794.73	3,834.47
Promotions The accordance of	00 500 77	45 004 00	70.000.40
Thoroughbred	92,583.77	15,894.28	76,689.49
Quarterhorse	83,325.39	14,304.85	69,020.54
Paint & Appaloosa	9,258.42	1,589.44	7,668.98
Licensee	\$38,812,807.29	\$7,857,711.52	\$30,955,095.77

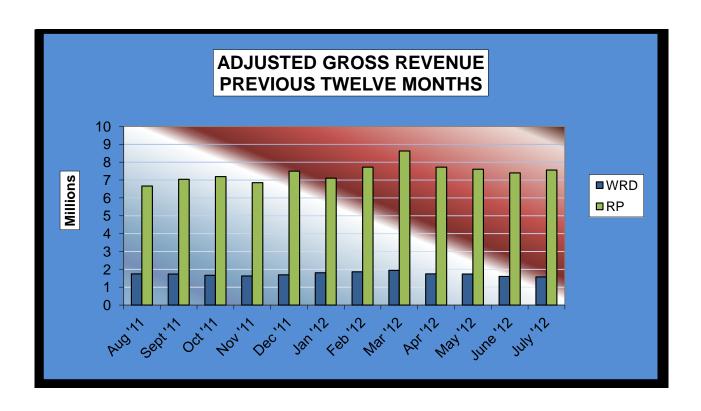


Will Rogers Downs	CURRENT	PRIOR	% OUANOE	July	%
Gaming Days Opening Date	31 12/09/05	MONTH 30	<u>CHANGE</u> 3.33%	2011 31	0.00%
Adjusted Gross Revenue	\$ 1,573,753.21	\$ 1,599,889.27	-1.63%	\$ 1,707,163.75	-7.81%
State Tax					
Higher Education Trust Fund	\$ 18,885.04	\$ 19,198.67	-1.63%	\$ 20,485.97	-7.81%
Education Reform	\$ 138,490.28	\$ 140,790.26	-1.63%	\$ 150,230.41	-7.81%
Purse Fund					
<u>Purses</u>					
Thoroughbred	\$ 205,374.79	\$ 188,975.87	8.68%	\$ 222,784.87	-7.81%
Quarterhorse	\$ 188,024.17	\$ 173,010.67	8.68%	\$ 203,963.39	-7.81%
Paint & Appaloosa	\$ 20,891.57	\$ 19,223.41	8.68%	\$ 22,662.61	-7.81%
Breeding Development Fund					
Special Account					
Thoroughbred	\$ 24,786.61	\$ 22,807.43	8.68%	\$ 26,887.83	-7.81%
Quarterhorse	\$ 19,121.10	\$ 17,594.31	8.68%	\$ 20,742.04	-7.81%
Paint & Appaloosa	\$ 2,124.57	\$ 1,954.92	8.68%	\$ 2,304.67	-7.81%
<u>Administration</u>					
Thoroughbred	\$ 2,360.63	\$ 2,172.14	8.68%	\$ 2,560.74	-7.81%
Quarterhorse	\$ 2,124.57	\$ 1,954.92	8.68%	\$ 2,304.67	-7.81%
Paint & Appaloosa	\$ 236.06	\$ 217.21	8.68%	\$ 256.07	-7.81%
<u>Benevolence</u>					
Thoroughbred	\$ 1,180.32	\$ 1,086.06	8.68%	\$ 1,280.37	-7.81%
Quarterhorse	\$ 1,062.28	\$ 977.46	8.68%	\$ 1,152.34	-7.82%
Paint & Appaloosa	\$ 118.03	\$ 108.61	8.67%	\$ 128.04	-7.82%
<u>Promotions</u>					
Thoroughbred	\$ 2,360.63	\$ 2,172.14	8.68%	\$ 2,560.74	-7.81%
Quarterhorse	\$ 2,124.57	\$ 1,954.92	8.68%	\$ 2,304.67	-7.81%
Paint & Appaloosa	\$ 236.06	\$ 217.21	8.68%	\$ 256.07	-7.81%
Licensee	\$ 944,251.93	\$ 1,005,473.06	-6.09%	\$ 1,024,298.25	-7.81%



Remington Park	CURRENT	PRIOR	%	July	%
Gaming Days Opening Date	MONTH 31 11/21/05	MONTH 30	<u>CHANGE</u> 3.33%	2011 31	<u>CHANGE</u> 0.00%
Adjusted Gross Revenue	7,559,778.86	\$ 7,399,204.25	2.17%	\$ 7,062,547.18	7.04%
State Tax					
Higher Education Trust Fund	203,778.64	\$ 170,170.96	19.75%	\$ 170,561.40	19.48%
Education Reform	1,494,376.73	\$ 1,247,920.34	19.75%	\$ 1,250,783.58	19.48%
Purse Fund					
<u>Purses</u>					
Thoroughbred	714,245.85	\$ 759,841.37	-6.00%	\$ 700,084.56	2.02%
Quarterhorse	610,478.06	\$ 649,449.32	-6.00%	\$ 614,225.13	-0.61%
Paint & Appaloosa	79,510.40	\$ 84,586.11	-6.00%	\$ 77,933.94	2.02%
Breeding Development Fund					
Special Account					
Thoroughbred	161,716.04	\$ 172,039.56	-6.00%	\$ 158,509.71	2.02%
Quarterhorse	177,887.65	\$ 189,243.51	-6.00%	\$ 158,509.71	12.23%
Paint & Appaloosa	8,085.80	\$ 8,601.97	-6.00%	\$ 7,925.49	2.02%
<u>Administration</u>					
Thoroughbred	8,984.22	\$ 9,557.75	-6.00%	\$ 8,806.10	2.02%
Quarterhorse	8,085.80	\$ 8,601.98	-6.00%	\$ 7,925.49	2.02%
Paint & Appaloosa	898.43	\$ 955.78	-6.00%	\$ 880.60	2.02%
Benevolence					
Thoroughbred	4,492.11	\$ 4,778.88	-6.00%	\$ 4,403.05	2.02%
Quarterhorse	4,042.90	\$ 4,300.99	-6.00%	\$ 3,962.74	2.02%
Paint & Appaloosa	449.21	\$ 477.88	-6.00%	\$ 440.31	2.02%
Promotions					
Thoroughbred	8,984.22	\$ 9,557.75	-6.00%	\$ 8,806.10	2.02%
Quarterhorse	8,085.80	\$ 8,601.98	-6.00%	\$ 7,925.49	2.02%
Paint & Appaloosa	898.43	\$ 955.78	-6.00%	\$ 880.60	2.02%
Licensee	4,064,778.57	\$ 4,069,562.34	-0.12%	\$ 3,879,983.18	4.76%







OFFICE OF THE STATE AUDITOR AND INSPECTOR 2300 N. LINCOLN BOULEVARD, ROOM 100 OKLAHOMA CITY, OK 73105-4896

WWW.SAI.OK.GOV